2025 EXHIBITOR MANUAL



Dear Exhibitor,

We're delighted that you will be exhibiting with us at Breakbulk Europe from 13th to 15th May 2025 at Rotterdam Ahoy in Rotterdam, Netherlands.

Breakbulk Europe brings industry professionals together from across the supply chain, and at the heart of our community are the decision-makers: EPCs, manufacturers, logistics and procurement executives.

We understand it takes a lot to coordinate your stand; for this reason, we've created this Exhibitor Manual—a one-stop guide containing all the vital information you need to exhibit at the show.

Please take time to read through all the information and instructions provided, including show timetable listed on page 4 and official show partner and supplier contacts on page 6.

A little time spent now coordinating your participation will save you last-minute inconvenience and unnecessary expense. Please keep an eye out for the ordering deadlines, as the prices do increase significantly after the deadlines have passed.

Please feel free to contact Breakbulk Support at any time if you have any queries regarding exhibiting.

Their contact details:

Email: breakbulksupport@breakbulk.com

Telephone: +44 20 3545 9605

We look forward to working with you over the coming months and to welcoming you to the event in Rotterdam for the May 2025 edition.

Best wishes.

Patrick Hyslop Event Director Hyve Group Plc







CONTENTS		LATE WORKING SYSTEM	15
CONTENTS	3	PA SYSTEM	15
TIMETABLE		PHOTOGRAPHY & FILMING	15 16
KEY INFORMATION	_ _5	RIGGING TEMPORARY STAFF	16
IMPORTANT DEADLINES	_6	HEALTH AND SAFETY	
OFFICIAL SHOW PARTNER AND SUPPLIER	_	ACCIDENTS	- ' / 17
CONTACTS	_7	CHILDREN	17
EMERGENCY NUMBERS IN THE NETHERLANDS	8	DRINK AND DRUGS	17
GENERAL INFORMATION	_8	ELECTRICAL WIRING AND INSTALLATION	17
VENUE	8	EVACUATIONS PLANS AND PROCEDURES	
VENUE FLOORPLAN	8	FIRE PRECAUTIONS AND PROCEDURES	0 19
GETTING TO THE VENUE	9	FIDE CAFETY	19
ACCOMMODATION	9	EIDOT AID	19
BADGES AND PASSES	9	INCLIDANCE DUDLIC LIADILITY	19
LEAD RETRIEVAL	9	LADDEDO	20
ORGANISERS OFFICE	9	METHOD STATEMENTS	20
PROMOTIONAL MATERIAL	9	NAKED OR OPEN ELAMES	20
PUBLIC RELATIONS AND SOCIAL MEDIA	10	INUISE LEVELS	20
REGISTRATION	10	PPF	21
SECURITY RELIVERISE AND CHURRING	10	REPUBLING OLUMPATIONAL IN HIRIES AND	
DELIVERIES AND SHIPPING	10	DISCASES	21
FORKLIFTS	11	RION ASSESSIVIENTS	21
FREIGHT SERVICES	11	STRUBET III DI TINII / PYRUTEL DINILS	22
PACKING CASES AND STORAGE	11 11	VEHILLES UN STAINUS	22
PARKING PARKING DURING EXHIBITION DAYS		OUTDOOK VEHICLES	22
		WELDING AND SIMILAR HOT WORK PERMITS	22
FINANCIAL CONSEQUENCES FOR INCORRECT		WORKING AT HEIGHT	23
PARKING	12	WORKING PLATFORMS	23
ALTERNATIVE TRUCK PARKING LOCATIONS_	12	SPACE ONLY STANDS (Custom Built Stands) BACK WALLS TO STANDS / NEIGHBOURING STA	
PACKING CASES AND STORAGE	12		24
STORAGE OF EXHIBITOR		COMPLEX STRUCTURES AND MULTI-STOREY	
CASES/TRAILERS/CONTAINERS	12	01711100	25
TRAFFIC MANAGEMENT SYSTEM	12	CONTAINERS/HEAVY EXHIBITS	25
VENUE FACILITIES AND SERVICES A-Z			25
AIR CONDITIONING	12	1 EOONOOVENINGO / NIND O/ NIN ET	25
AUDIO VISUAL EQUIPMENT	12	67416177116	26
BALLOONS / INFLATABLES	13	174111 31 13 1111 11 11 11 11 11 11 11 11 1	26
BANKING / EXCHANGE BUREAU	13	rizz, ind dedition on room on ins	26
CATERING	13	10 11025 1 2001(1 2) (11 01111)	26
TAILOR-MADE CATERING	13	STAND DEMOLITION	26
CLEANING AND WASTE DISPOSAL	13	STAND LOCATION, NUMBER AND SIZE	26
CLOAKROOM FACILITIES	14		27
COMPRESSED AIR	14	WATER CONNECTIONS	27
DILAPIDATIONS	14	UPHOLSTERY	27
DISABLED VISITORS		SHELL SCHEME STAND	_27
FOOD SAFETY	14	OODNED OTANDO	28
FURNITURE, PLANTS AND DÉCOR	14	EAGOLA DANIEL	28
HEIGHT RESTRICTIONS AND FLOOR LOADING AR		CDADLICC	28 28
	14	DANIEL DIMENIOLONIO	28 29
INTERNET / WIFI	15	PANEL DIMENSIONS STAND PACKAGES AND VISUALS	29 30
		GIAND FACRAGES AND VISUALS	30





TIMETABLE

Dates - Build-up	Hall Access Times	Contractor & Exhibitor Access Information	
Friday 9 th May 2025	08:00 - 18:00	Contractor access for Space Only stands.	
Saturday 10 th May 2025	08:00 - 18:00	Contractor access for Space Only stands.	
Sunday 11 th May 2025	08:00 - 18:00	Contractor Access for Space Only stands.	
Monday 12 th May 2025	08:00 - 22:00	Space Only stand construction to be completed by 22:00.	
, ,	08:00 - 22:00	Access for Shell Scheme exhibitors.	
Tuesday 13 th May 2025	08:00 - 11:00	Stand dressing only - no construction permitted.	
Dates - Registration	Registration Open Times		
Monday 12 th May 2025	12:00 - 18:00		
Tuesday 13tht May 2025	08:00 - 19:00		
Wednesday 14 th May 2025	08:00 - 18:00		
Thursday 15 th May 2025	08:00 - 16:00		
Dates - Exhibition Open	Exhibitor Access Times	Show Open & Visitor Access Times	
Tuesday 13 th May 2025	08:00 - 20:00	EARLIER OPENING TIME: 11:00 - 19:00 (17:00 - Opening Ceremony & Welcome Reception)	
Wednesday 14 th May 2025	09:00 - 19:00	10:00 - 18:00	
Thursday 15 th May 2025	09:00 - 16:00	10:00 - 16:00	
Dates - Breakdown	Hall Access Times	Contractor & Exhibitor Access Information	
Thursday 15 th May 2025		Breakdown commences once permitted. All Shell Scheme exhibits must be clear by 22:00.	
	16:00 - 22:00	Small vehicles (cars, vans) will permitted to access loading area between 16:00 – 18:00.	
		Larger vehicles will be permitted to access load area after 18:00.	
Friday 16 th May 2025	08:00 - 16.00	Space Only breakdown continues. All contractors and exhibits to be clear of halls by 16:00	

Exhibitors and contractors must ensure their stand build can be completed and dismantled to the above timetable.

All stand construction must be fully completed by 22:00 on Monday, 12th May 2025. Late-night work will only be permitted in exceptional circumstances, subject to prior approval from the Health and Safety team. Additional costs may apply for services such as extra lighting, traffic marshals, security, and Health & Safety personnel.

Exhibitors and contractors must finish decorating their stands by 11:00 on Tuesday, 13th May 2025. No work can be done beyond this time.

On Tuesday, 13th May 2025, only hand-carried items will be allowed in the exhibition halls. The use of trolleys, pump trucks, or other equipment will not be permitted, and no waste materials or rubbish should be left in the halls during this time. All empty containers must be removed and stored prior to this deadline.

All exhibit spaces in the halls must be cleared by exhibitors and contractors by 16:00 on Friday, 16th May 2025.

Exhibitors are reminded not to leave materials or personal items unattended during build-up or breakdown periods. The organisers accept no liability for any unattended items during or after these times. Any equipment or materials left behind will be removed at the exhibitor's or contractor's expense.





KEY INFORMATION

1. Important Deadlines

Please refer to the Important Deadlines on page 6. Note that prices will increase significantly after these deadlines have passed.

2. Electrical Power Supply

Electrical power supply is not included for shell scheme and space-only stands. It must be ordered separately by the exhibitor or contractor. Visit the Gielissen Exhibitor Webshop to order services.

3. Traffic Management

A traffic management system will be in place to manage vehicle loading and unloading during the build-up and breakdown periods. Refer to page 7 contact details and links to portal.

4. Space-Only Stands

If your stand is space-only, you are required to submit the necessary documentation, including stand drawings, for assessment by Essential Events, details can be found on page 7. Stand construction on-site is not permitted until approval has been granted.

5. Shell Scheme Stands

Exhibitors with shell scheme stands can find details of all package inclusions on pages 27.

6. Insurance

Insurance is included as part of your participation fee. If you wish to upload a copy of your company's insurance certificate, you will receive a unique link from InEvexco. See page 7 contact details.

7. Height Restrictions

The maximum height allowed for stands is 6 meters. Stands exceeding 4 meters in height must include structural calculations as part of their documentation. Hall 2 contains some areas with height restrictions. It is advised to speak directly with Gielissen regarding these limitations.





IMPORTANT DEADLINES

Service	Deadline	Ordering and Forms		
Cervice	Gielissen (General Show Contractor)			
Audio Visual Equipment Carpet and Floorcoverings Furniture, Plants and Décor Graphics and Printing Internet Connections Lighting and Wall Sockets Main Connections and Electrics Rigging Security Staff Shell Scheme including fascia nameboard Stand Cleaning and Waste Disposal Temp Staff (Hostesses) Water Connections	Webshop Opens: Wednesday 15 th January 2025 Early Bird Deadline: Wednesday 12 th March 2025 Regular Deadline: Wednesday 9 th April 2025 Webshop Closed: Friday 2 nd May 2025 After this date, orders are via email only. See Page 7 for contact details. Delivery depends on availability of materials and/or ability to produce.	Gielissen Exhibitor Webshop		
	Team Ahoy Catering			
Stand Catering	Early Bird Deadline: 14 th February 2025 Standard Deadline: 29 th April 2025 Final Rate Deadline: no deadline, is from 30 April till the last day of the exhibition	Registration Form: Team Ahoy Catering Webshop (Both new and returning exhibitors are required to fill in Registration Form to access services) Account Login: Team Ahoy Catering Webshop		
	Team Ahoy Catering			
Tailor-made Catering	Final Deadline: 15 th April 2025	Email Directly		
	DB Schenker			
Delivery and Freight Forklifts and Material Handling Shipping and Storage	Traffic Management Booking Live: 7 th April 2025 from 12:00 midday. Advanced Warehouse Deadline: 5 th May 2025	Registration Form: Vehicle Registration System (New Clients Only) Account Login: Vehicle Registration System (Existing Clients Only)		
Essential Events				
Space Only Stand Plan Assessment	28 th March 2025	BBEU25 - Exhibitor Space Only Form BBEU25 - Risk Assessment BBEU25 - Method Statement Each form to be submitted with stand drawings - Email Directly		
Event Express				
Exhibitor Accommodation	14 April 2025	Event Express Hotel Link		
	Exhibitor Registration			
Badge Registration	Pre-show or onsite registration available	Exhibitor Registration Link will be released shortly.		
	Visit by GES			
Lead Retrieval	Pre-show or onsite registration available	A unique login link will be sent from Visit by GES.		
InEvexco				
Insurance	ASAP	A unique link to upload certificate to portal will be sent from InEvexco.		





OFFICIAL SHOW PARTNER AND SUPPLIER CONTACTS

Service	Contact Information	
Gielissen	Gielissen Exhibitor Services	
Gienosen	Email: breakbulk@gielissen.nl	
Audio Visual Equipment	Telephone: +31 40 235 3820	
Carpet and Floorcoverings	. s.op	
Furniture, Plants and Décor	Your login details for Gielissen will be sent from	
Graphics and Printing	noreply.exhibitions@gielissen.nl.	
Internet Connections	Please do not reply to this email address. If you need to	
Lighting and Wall Sockets	contact Gielissen please email breakbulk@gielissen.nl.	
Main Connections and Electrics		
Rigging		
Security Staff	Gielissen Exhibitor Webshop:	
Shell Scheme including fascia nameboard	https://gees.gielissen.com/en/login	
Stand Cleaning and Waste Disposal		
Temp Staff (Hostesses)		
Water Connections		
Gielissen - Space Only Stands	Dylan van Beek	
	Email: <u>Dylan.van.Beek@gielissen.nl</u>	
Space Only Stands	Telephone: +31 40 235 36 37 / Mobile: +31 6 22 23 15 67	
Team Ahoy Catering	Stand Catering	
	Email: standcatering@ahoy.nl	
Stand Catering	Telephone: +31 10 29 33 372	
Hospitality Staff	** Number only operational during event days	
	Tailor-made catering:	
	Email: cateringsales@ahoy.nl	
DB Schenker	General Enquiries	
DD CONCINCI	Email: fairs.rotterdam@dbschenker.com	
Delivery and Freight	Telephone: +31 10 494 0100	
Forklifts and Material Handling		
Shipping and Storage	Traffic Enquiries	
	Email: traffic.nl@dbschenker.com	
	Telephone: +31 6 55453816	
Essential Events	Lynn Hanstock	
	Email: lhanstock@essentialevents.co.uk	
Space Only Stand Plan Assessment	Telephone: +44 1926 470 100	
Visit by GES	Email: visitconnect@ges.com	
Lead Retrieval		
Event Express	Email: reservations@eventexpressuk.com	
	Telephone: +44 1905 732 737	
Exhibitor Accommodation		
InEvexco	Email: exhibitor@inevexco.co.uk	
	Telephone: +44 173 275 7630	
Insurance	Website: https://www.inevexco.co.uk/	





EMERGENCY NUMBERS IN THE NETHERLANDS

Gatekeeper for venue: +31 10 293 3124 Medical service in the venue: +31 10 293 3410

Medical service (hearest hospital - Ikazia Hospital Rotterdam): + 31 10 297 5000

Fire department: 112 Police emergencies: 112

Police non-emergencies: 0900 8844 or +31 34 357-8844

GENERAL INFORMATION

VENUE

Venue Name: Rotterdam Ahoy

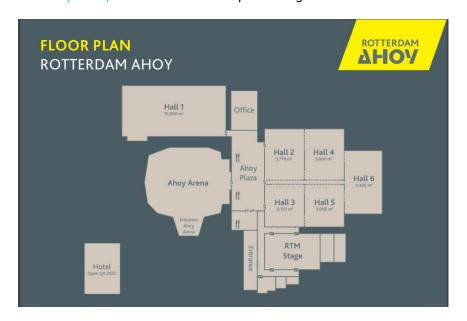
Address: Ahoyweg 10, 3084 BA Rotterdam, Netherlands

Event Halls: Halls 1 and 2



VENUE FLOORPLAN

Please click Rotterdam Ahoy Floorplan to view online map including virtual tour.







GETTING TO THE VENUE

Rotterdam Ahoy is conveniently located, with metro and bus stops at Zuidplein just a 5-minute walk from the venue. Rotterdam The Hague Airport (RTM) is a 30-minute drive and offers direct flights from most major cities. For additional flight options, Amsterdam Airport Schiphol (AMS) is approximately 1 hour away and provides direct train connections to Rotterdam Central Station.

ACCOMMODATION

Our official accommodation partner Event Express will provide discounted hotel rates in and around Rotterdam. Please visit the Event Express Hotel Link page for available hotels.

Deadline to book discounted hotel rooms through Event Express is **Friday 14th April 2025.** After this date, room allocation rates may be subject to additional charges.

For any assistance with booking contact Event Express at reservations@eventexpressuk.com or call +44 1905 732 737.

BADGES AND PASSES

Badge Requirements During the Exhibition:

Badges must be worn at all times to access the exhibition halls. Onsite badge printing will be available starting 12:00 - Monday, 12th May 2025.

Exhibitor Pass Allocation:

Exhibitors will receive a set allocation of passes based on their stand size or sponsorship package. Any additional passes required beyond this allocation must be purchased.

Badge Use Policy:

For security and health and safety reasons, exhibitor badges are strictly for use by staff working on your stand. These badges must not be shared or provided to visitors or other individuals.

Registration for Show Floor Access:

Only individuals who require access to the show floor during the exhibition days need to register for a badge.

Build-Up and Breakdown Periods:

During these periods, contractors and stand builders will be issued coloured wristbands by security personnel upon confirmation of their stand details. These wristbands will serve as access credentials, and contractors/stand builders are not required to register for a badge.

LEAD RETRIEVAL

A unique login link will be sent from Visit by GES from no-reply@registration.europe.breakbulk.com. For assistance, please email visitconnect@ges.com.

ORGANISERS OFFICE

If you require assistance from show management onsite, please visit the organisers office located in the plaza near Hall 1, next to the service desk. Office will open during build-up, event days and breakdown periods of the exhibition.

PROMOTIONAL MATERIAL

Please ensure that all promotional materials planned for use at the exhibition are appropriate and sensitive in content. If you have any concerns or uncertainties regarding the suitability of your materials, we encourage you to contact the marketing team for guidance. They will be happy to assist as needed.





PUBLIC RELATIONS AND SOCIAL MEDIA

Breakbulk would like to support all PR initiatives and are able to share your press releases on our website (subject to Marketing Director's approval). Contact Leslie Meredith on Leslie.Meredith@breakbulk.com.

To promote your participation at Breakbulk Europe please use the following handles and hashtags:

- YouTube: https://www.youtube.com/channel/UCKN2EemicqYNnbAM8r1VuCQ/videos
- LinkedIn: https://www.linkedin.com/showcase/breakbulk-events-&-media/
- X (formerly Twitter): https://twitter.com/Break_Bulk
- Facebook: https://www.facebook.com/breakbulkeventsmedia/
- Instagram: https://www.instagram.com/break_bulk/
- Hashtag: #BBEU2025

REGISTRATION

Information on registering and the exhibitor registration link will be released shortly. Emails will be sent from no-reply@registration.europe.breakbulk.com.

Please ensure you whitelist this email address to avoid any email going into your spam/junk folder.

SECURITY

Breakbulk Europe 2025 provides adequate security for the facility during build-up, event days and breakdown. Please note you are responsible for insuring your own goods whilst they are onsite at Breakbulk Europe 2025.

Below are some points to follow to ensure the safety of exhibitors' items:

- Exhibitor staff is responsible for the company's security at the exhibition.
- Do not leave any cash, handbags, valuables, laptops, etc. in unlocked drawers, cupboards or in your exhibit space, especially overnight.
- Laptops or mobile phones should not be left unattended at any time.
- Please note that build up and breakdown days are high-risk periods when items are to be stolen.
- Make sure you arrive prior to the official opening time and do not leave your exhibitor space before the hall is clear of visitors.
- Should you have small valuables that you wish to leave on your exhibit space, you are advised to arrange lockable cabinets or other safe storage areas.
- A stand security service must be ordered through Gielissen Exhibitor Webshop.

DELIVERIES AND SHIPPING

Shipments can be made to DB Schenker Warehouse ahead of the show or direct to the exhibition at Ahoy. Below gives further information on sending via these two options:

Advance Warehouse - Deliveries can be accepted until Monday 5th May 2025.

DB Schenker will direct any shipments from warehouse to your stand before the show commences. Address:

<EXHIBITOR/SENDER COMPANY NAME>

<EXHIBITOR STAND NUMBER>

Breakbulk Europe 2025

c/o Schenker Logistics Nederland B.V.

Casablancaweg 22

1047 HN Amsterdam, Netherlands

Onsite Deliveries to Ahoy - Deliveries can be accepted from Monday 5th to Friday 9th May 2025.

Address:

<EXHIBITOR/SENDER COMPANY NAME>
<EXHIBITOR STAND NUMBER>
Breakbulk Europe 2025
c/o Office Ahoy Rotterdam, Fairs, Events and Special Logistics
Ahoyweg 10 Hal 6 (Warehouse)
3084 BA Rotterdam, Netherlands





Please ensure to list as much information as possible and commodity description should include Exhibition goods for Breakbulk Europe 2025, Rotterdam.

Important: Please refrain from using courier companies when sending your goods to the venue. The Organisers cannot be held responsible for any goods held up at customs due to the use of alternative shipment company. **Hyve Group/Rotterdam Ahoy/Gielissen cannot receive any deliveries on behalf of exhibitors.**

FORKLIFTS

Any large items which may need to be moved or repositioned will require forklift assistance. Please contact DB Schenker on the above contact details to organise a forklift.

FREIGHT SERVICES

Exhibitors planning to transport their cargo through an international courier are advised to use the services of our official contractor DB Schenker to avoid any delays at customs. The organisers are not responsible for any goods held up at customs due to the use of alternative shipment company.

If you are intending to have cargo delivered to your stand it is important that you arrange for a representative of your company to be at your stand to receive them. If you are not able to arrange, all deliveries need to be correctly addressed to DB Schenker to be delivered onsite to your stand.

Please note the organiser, it's contractors or Rotterdam Ahoy can accept delivery of any goods nor cannot accept responsibility for any goods delivered to unmanned stands.

If you have cargo delivered to your stand, or you are using a separate courier to make a delivery, we strongly advise to send them by **recorded delivery or registered post**. Any such items should then be signed for personally by exhibitors.

If you are using our preferred supplier for freight, please arrange to have your packages addressed as follows and DB Schenker will direct deliveries to your stand. Please ensure to list as much information as possible and commodity description should include Exhibition goods for Breakbulk Europe 2025, Rotterdam.

Address:

<EXHIBITOR/SENDER COMPANY NAME>
<EXHIBITOR STAND NUMBER>
Breakbulk Europe 2025
c/o Schenker Logistics Nederland B.V.
Casablancaweg 22
1047 HN Amsterdam

Please remember that any re-stocking done during the show open hours will be strictly limited to hand carry good only 1 hour before the event opens and 1 hour after the show closes. We recommend that you arrange for a representative to stay with your materials or that you hire security services to safeguard your materials if they are highly valuable.

Any containers or heavy exhibits should to be delivered on Thursday 8th May before build-up commences on Friday.

PACKING CASES AND STORAGE

There is no right of storage of empty packing cases in the halls or onsite. We recommend you contact DB Schenker for any requirement of onsite storage.

PARKING

PARKING DURING EXHIBITION DAYS

You can park at the general parking lot P1/P2 and P3 during the show. You can pay upon entry or order parking tickets in advance through the webshop and hand the tickets to the stand crew. The parking tickets ordered in advance guarantee a parking space at the general parking lot P1/P2; this is the parking lot closest to the halls.

On the day itself, parking staff may guide you to a parking space in the shipping areas. This can be done with your P1/P2 parking ticket and has no further financial consequences for you. When purchasing parking tickets in advance, please pay attention to the sales deadline: one week before the start of the show, sales will stop and you will have to purchase parking tickets directly at the venue with no guarantee for a parking space.





Parking permit for 3 days: €58,50 for 3 days including VAT.

Parking ticket for 1 day: €19,50 per day including VAT.

- Tuesday 13th May Click here for ticket
- Wednesday 14th May Click here for ticket
- Thursday 15th May Click here for ticket

FINANCIAL CONSEQUENCES FOR INCORRECT PARKING

Ahoy reserves the right to enforce parking rules on P1/P2 parking areas. If any of your vehicles are found to be parked illegally—such as trailer-bus combinations, trucks, box trucks, or other vehicles occupying more than one parking space—this will be addressed accordingly.

Ahoy will conduct random visual inspections, and any improperly parked vehicles will be photographed. A fee of €19.50 per parking space per day will be charged for each violation. Before leaving the venue, you will be required to settle the outstanding balance, which may result in significant costs.

To avoid inconvenience and unnecessary expenses, please always follow parking regulations.

ALTERNATIVE TRUCK PARKING LOCATIONS

For long-term truck and trailer parking, please refer to the Truck parking locations in Rotterdam. More information can be found at https://www.portofrotterdam.com/en/logistics/connections/intermodal-transportation/road-transport/truck-parks.

PACKING CASES AND STORAGE

There is no right of storage of empty packing cases in the halls or onsite. We recommend you contact DB Schenker for any requirement of onsite storage.

STORAGE OF EXHIBITOR CASES/TRAILERS/CONTAINERS

To store empty packing cases or items, exhibitors can order services storage services from DB Schenker.

TRAFFIC MANAGEMENT SYSTEM

Loading and Unloading during Build-up and Breakdown

All vehicles loading/unloading for build-up and break down are required to follow the traffic management system. The vehicle registration system will require vehicles to book a timeslot via DB Schenker on below links.

Please note all vehicles including vans and cars you are required book a timeslot if unloading via traffic management system. If you are using the car park and unloading, booking a time slot is not required.

Vehicle Registration System

(Sign up & Login)

For any assistance, please contact the traffic enquiries email and telephone number listed on page 7.

VENUE FACILITIES AND SERVICES A-Z

AIR CONDITIONING

All halls are air-conditioned. The systems are controlled automatically by sensors which measure temperature, humidity, atmospheric pressure, and dust content. In addition, there are convectors in the halls and foyers to assist the heating the heating process.

AUDIO VISUAL EOUIPMENT

Orders for audio visual services can be made through Gielissen Exhibitor Webshop and early bird deadline is **Wednesday** 12th March 2025.





BALLOONS / INFLATABLES

Exhibitors using helium balloons must have the balloons properly secured to their stand. There will be a charge for the removal of balloons from the roof and for any damages caused to the ventilation system. Balloons must be positioned at a height of no more than 5.00 metres from the hall floor to the top of the balloon and must be within their stand areas. Helium gas cylinders must be removed from the hall once the balloons have been filled. The wrapping of the balloon must be made of fireproof material.

BANKING / EXCHANGE BUREAU

ATM machines are located in the At Zuidplein Shopping Center, conveniently located outside across from the venue.

CATFRING

Bringing external food and beverages into the venue is not allowed unless agreed by Ahoy.

If you would like to bring external catering (whether bringing items yourself or using an external caterer) it's important that you contact Ahoy Catering in a timely manner to receive permission. **Please note there is a 25% buy out fee applicable**. More guidance can be found in the Team Ahoy Catering General Information or on the catering platform.

The venue offers a wide variety of stand catering, party food, alcoholic and soft beverages. You can place catering orders from the webshop link below, please remember the webshop is based on event not per exhibitor, you will need to create a new account even if you exhibited previously. The webshop will be open before and during the event. During the event you can also order by phone or in person to catering team via the Organisers office in the plaza.

Order links are as follows:

Registration Form: Team Ahoy Catering Webshop

(Both new and returning exhibitors are required to fill in Registration Form to access services)

Account Login: Team Ahoy Catering Webshop

(Accessible After Registration)

Important: Drinking of alcohol onsite is allowed during event days, it is strictly forbidden during the build-up and breakdown periods. Anyone under the influence of alcohol or forbidden substances will be removed from site.

TAILOR-MADE CATERING

Ahoy Catering is very happy to help you with any requests that are not offered online. Please make your request for any tailor-made catering before the final deadline of **Tuesday 15th April 2025.**

If you have more specific requirements, contact the Team Ahoy Catering before the start of the event to discuss any queries at cateringsales@ahoy.nl.

CLEANING AND WASTE DISPOSAL

Contractors/Exhibitors are responsible for disposal of all accumulated waste during build-up, event days and breakdown.

Waste disposal is the responsibility of exhibitors or their appointed contactors in accordance with the waste service order. The correct procedure for the separation of recyclable materials must be followed. Substances which could cause health risks or contamination of water such as oils, paints or emulsions must not be discharged into the sewage system.

It is recommended that containers are ordered in advance to ensure resources are available. You can order cleaning services via Gielissen Exhibitor Webshop, the Early Bird Deadline is **Wednesday 12th March 2025**.

Waste containers available:

- Gray container 1100L for residual waste (not suitable for large pieces of wood, concrete, laminate, carpet or other heavy materials).
- Blue container 1100L for paper and cardboard.
- Stand disposal: Price on request, this depends on the type of waste and the volume.

The Health & Safety team will be monitoring waste and cleaning onsite, there will be a booking service available for last minute orders. Failure to cleaning or remove waste appropriately, will be charged to the contractor or exhibitor.





CLOAKROOM FACILITIES

The cloakroom is located in the main entrance foyer, it will be open the same time as event days and times. Items cost €2,50 per coat and €5,00 per bag/suitcase (subject to change). **A reminder that Ahoy is a cashless venue.**

COMPRESSED AIR

Use of compressed gases will only be permitted where essential, only by exception and these must be registered as a special risk. A certificate of installation by a Gas Safe Register registered fitter (or equivalent) is required for LPG installations.

When compressed gas cylinders are being used or handled, the accident prevention regulations must be complied with. Toxic gases must not be used. Before any system involving compressed gas, cylinders are put into operation, it must be checked beforehand by an expert in accordance with the technical regulations, in order to ensure that the system is in a satisfactory condition. When such systems are used, Rotterdam Ahoy's Technical Management must be informed in advance. To order go to the Gielissen Exhibitor Webshop and early bird deadline is **Wednesday 12th March 2025.**

DILAPIDATIONS

Responsibility for Damages:

Exhibitors are responsible for covering the costs of repairing or replacing any damage to the premises caused by themselves, their agents, contractors, sub-contractors, or anyone employed or working on their behalf. Any exhibitor found causing damage to walls, carpets, or any structure within the Rotterdam Ahoy property will be charged the full replacement value of the damaged item(s).

Prohibited Attachments and Alterations:

No attachments, fittings, or alterations may be made to the interior or exterior walls, floors, ceilings, or pillars of the building. This includes any equipment or devices affixed to or suspended from the building's structure, as well as any action that could damage surfaces or structures within the venue.

Stand Decoration Restrictions:

Rotterdam Ahoy acknowledges that exhibitors may need to decorate their stands through activities such as painting, welding, angle grinding, timber cutting, or wallpapering. However, these activities are strictly prohibited inside the exhibition halls. A designated area in the marshalling yard will be provided for such purposes.

DISABLED VISITORS

All exhibition halls are on ground level. Toilets for disabled are available in the foyers of each hall.

FOOD SAFETY

Details of proposed preparation, cooking and dispensing of food from stands, must be discussed with the venue, Rotterdam Ahoy, during the early planning stages of the event. The venues approval is then required in writing for such activities.

FURNITURE, PLANTS AND DÉCOR

Gielissen offers a wide selection of furniture, plants and décor, please go to <u>Gielissen Exhibitor Webshop</u> for available options and to order any items. Early Bird Deadline is **Wednesday 12**th **March 2025**.

All stands with food preparation areas, hand washing facility with clean water and drainage is required ideally not more than 3m away. Where stands are preparing food, an additional sink must be provided for washing food and ideally a separate sink for washing dishes. For small concessions serving hot drinks and snacks no sink is required but the provision and use of sanitising hand-wipes must be employed.

HEIGHT RESTRICTIONS AND FLOOR LOADING AREAS

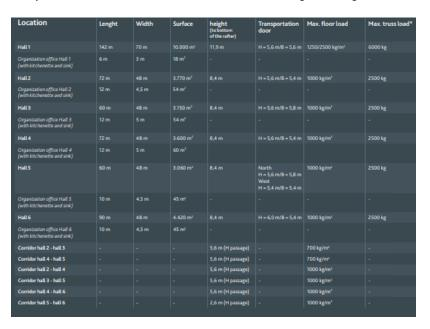
The following table shows maximum construction heights in all halls. Please note, where there are no height restrictions the maximum height is 6m. Any stand built over 4m in height will require structural calculations.





The organiser does not provide partition walls and each stand must build freestanding partition walls between their own and adjoining stands. These must be to a minimum height of 2.5m. Adjoining walls on the side connected to a neighbouring stand must be finished in a hard-plain white surface.

Where partition walls are constructed over 2.5m in height, it is the responsibility of the exhibitor constructing the wall to dress the rear of the partition wall down to a height of 2.5m in solid hard white walling. Logos and branding are not permitted on the rear face of partition walls when these walls overlook neighbouring stands.



INTERNET / WIFI

For event critical services such as demonstrations or presentations use, we always advise a hard-wired internet service is required. This will ensure that there is no interruption to internet connectivity, as would be the risk with a wireless internet service. Wireless and wired internet services for exhibitors must be ordered via Gielissen Exhibitor Webshop and Early Bird Deadline is **Wednesday 12th March 2025**.

Please note: Free Wi-Fi will be available at Breakbulk Europe however it is only for basic usage and such web browsing and checking emails. If you require a higher speed internet connection for your stand, it is advised order internet via the Gielissen Exhibitor Webshop.

LATE WORKING SYSTEM

Exhibitors and contractors should plan to ensure that late working is not required. It may be allowed in exceptional circumstances by prior arrangement with the organiser. Your attention is drawn to the EU Working Time Directive (93/104/EC) which limits hours of work for staff. It is recommended you speak with organisers office for details.

PA SYSTEM

The organiser will have access to a PA System inside the venue. This is only to be used for emergency and show announcements.

PHOTOGRAPHY & FILMING

Official photographers and videographers will be present throughout Breakbulk, capturing activities on the program stages, within the exhibition hall, and during social functions. All photographs and video footage taken during the event may be used by the Breakbulk media team for promotional purposes across the exhibition hall and feature areas.





RIGGING

Authorized Rigging Provider:

Rigging from the roof is exclusively permitted for Gielissen, their contractors and venue appointed rigging companies. All rigging must be conducted by qualified riggers and carried out under appropriate supervision, adhering to strict risk assessment procedures and use of require PPE and height safety guidelines.

Stand Plans and Approval:

Prior to placing rigging orders, exhibitors must submit stand plans, including rigging details and dimensions to <u>Essential Events</u> for approval. This is mandatory for all rigged signage, overhead lighting, or fittings intended to be suspended from the ceiling within the exhibit space. These elements must also be included in the stand plan approval application for space-only exhibitors.

Rigging Regulations:

Rigging is only permitted directly above your stand and must comply with the maximum height regulations. All rigging must be set back by at least 1 meter from the stand perimeter on all walled or open sides. Suspensions are not guaranteed for stands without a suspension point directly above them. In such cases, truss fixtures may need to be installed on the ceiling, a complex process that may incur significant costs.

Height Restrictions: In hall 2 contains some area of the hall has height restricted. It is advised speaking with Gielissen directly regarding these restrictions.

Rigging Orders and Deadlines:

To place a rigging order, visit the Gielissen Exhibitor Webshop. The Early Bird Deadline is Wednesday, 12th March 2025.

TEMPORARY STAFF

You can book stand staff such as hosts or hostesses, labour and stand security please book via Gielissen Exhibitor Webshop.





HEALTH AND SAFETY

This section is designed to give you sufficient guidance on Health and Safety. Guidance however, can only go so far and you have a legal duty to ensure that your teams, contractors and partners follow Health and Safety laws and regulations. Failing to do so can lead to prosecution and other legal sanctions. If you need further assistance or information, do not hesitate to contact Breakbulk Support.

Policy Statement - Breakbulk Events & Media recognises that our exhibitors rely on us to provide a trading environment on the exhibition floor which is safe and without risks to health. We also recognise that running a public event places a special responsibility on Breakbulk Events & Media and extends our duty of care not only to our staff but to exhibitors, contractors, venue staff and visitors. The organiser is ultimately responsible for Health and Safety at the show.

To ensure that all health and safety obligations are met, the organisers will:

- Allocate sufficient resources to meet Health and Safety objectives.
- Provide adequate control of Health and Safety risks arising from work activities.
- Consult with the venue, exhibitors and contractors on matters affecting health and safety.
- Provide relevant Health and Safety information to employees and others.
- Ensure all employees are competent to do their tasks particularly regarding Health and Safety training.
- Ensure so far as is reasonable that the contractors we engage for the show are competent.
- To far as is reasonably practicable prevent accidents and cases of work-related ill-health and maintain safe and healthy working conditions.

ACCIDENTS

All Accidents and near misses should be formally logged with witness statements and accompanied by video or photographs taken. All reports may be used for future investigation, therefore as much detail should be recorded. All documents are to be treated with the upmost confidentiality and as such should be stored in accordance with data protection laws and regulations. If an incident occurs onsite, please either speak with a Health and Safety team member or notify staff member in the operations team who will inform Health and Safety team.

CHILDREN

Under no circumstances children under the age of 16 years are allowed into the exhibition halls during the build-up, show open days or breakdown.

DRINK AND DRUGS

Drinking of alcohol onsite during the build-up and breakdown phase is strictly prohibited. Anyone under the influence of alcohol or forbidden substances will be removed from site immediately. Use of drugs are not permitted anywhere in the venue.

ELECTRICAL WIRING AND INSTALLATION

Electrical fittings must be installed competent contractor. Any electrical equipment brought into the venue premises must comply with the Electrical Installation Regulations and the Electrical Machinery Regulations. A Certificate of Compliance (COC) is to be produced for any electrical connections made to the Rotterdam venue electrical distribution. Such certificates can only be issued by a registered electrician.

Should this not be the case, equipment will be removed immediately from the premises at the exhibitor's expense and charges for any damage caused by faulty equipment costs will be charged to the exhibitor.

In Europe, exhibitors and contractors must comply with the venue's electrical regulations. All exhibitors and contractors must comply with local laws and venue regulations.

- All work must be carried out by competent and qualified electricians and all temporary installations must be protected by an RCD and inspected before power is supplied to the stand.
- During the build-up and breakdown power must only be taken from the temporary supplies provided by the official electrical contractor and no cleaners or other hall sockets should be use under any circumstance.
- There should be sufficient, correctly installed and rated power sockets to preclude the use of extension leads and long trailing flexes. If essential, extension leads must be correctly fused and limited to one per socket. Multisockets must not be used.





EVACUATIONS PLANS AND PROCEDURES

In an event of an emergency the following services will be provided:

- Emergency lighting to require lux level
- Essential ventilation (smoke venting)
- Automatic fire detection system
- Aspiration system
- Evacuation PA system
- Sprinkler systems
- Fully trained Emergency Coordinator and Team
- Trained Fire Marshalls
- Pressurisation of fire escape stairwells
- Kitchen Ansul Systems
- Fixed Fire Fighting equipment

In case of an emergency, all emergency doors will automatically open. Exhibitors/Contractor/Visitor will be directed to the assembly points situated on the front square in image below.

The Rotterdam Ahoy reserves the right to adjust emergency services according to the event. Plans are available on request.







FIRE PRECAUTIONS AND PROCEDURES

Articles of a combustible nature such as fabric, paper items, banners, items made of wood pallets; hessian, thatch and straw are regarded as major fire hazards and will be required to provide a Fire-Retardant Certificate, before the start of the event. When material draping is used as part of a display, please ensure the draping does not come into contact with electrical wiring, fittings and/or globes and drops no lower than 5cm above the carpeted floor.

The use of halogen lights will not be approved as they pose a fire hazard. Ensure that all light displays have low wattage or LED. We advise that no halogen or fluorescent lighting should be used. Only LED type light fittings, fixture with a suitable method of installation/fixing should be used. The wattage is dependent on the space only design and layouts, range between 3 to 50watts. Design loads will need to be clarified with the official electrical event contractor.

Fire escapes are located throughout the venue with signage. Event organisers will ensure that signage nor the exits door are obstructed in any way.

FIRE SAFETY

There are strict rules governing what materials can be used to build stands and these will be covered by the venue's regulations. Exhibitors and contractors must ensure that they are followed. You are not permitted to build your stand with anything which is flammable or non-flame resistant unless it has been treated. Combustible waste must be safely disposed of and boxes and cargo must not be stored on the stand.

FIRST AID

First aid cover is provided by the organisers and the nearest first aid office to the show halls is located in the plaza next to the cloakroom. In an emergency, please contact the nearest security steward, Healthy and Safety officer or speak to one of the Hyve team member for assistance.

INSURANCE PUBLIC LIABILITY

Exhibitors are responsible for obtaining PLI insurance protection for their exhibits, property and personnel against all risks as stated in the General Conditions. Equipment should be insured both in transit and on location at the exhibition site for the entire period of the exhibition. You would have been sent your unique link to upload the certificate to your portal. If you are able to provide your own PLI, then you will have to upload a copy of the certificate. Please contact Breakbulk Support if you need any more assistance.

All copies of insurance policies must be submitted before deadline the first day of build-up.

The Exhibitor is fully responsible for obtaining Public Liability Insurance to value of £2,000,000.

- The cost of the policy is €195.00.
- This insurance is available to exhibiting companies only; contractors must obtain their own insurance to the required level of cover.

Insurance cover should include:

- PLI (Public Liability Insurance to the value of £2,000,000)
- Personal Injury
- Third Party Claims
- Expenses incurred and/or losses of any kind, including losses resulting from the abandonment or postponement of the exhibition
- Medical expenses and baggage cover
- Value of the stand, including the fittings

A full specimen wording, showing the terms, conditions and exceptions of the cover, is available from InEvexco Ltd. It is the Customer's responsibility to read the policy wording as some exclusions apply. This service is provided on a non-advised basis and it is the Customer's responsibility to make sure that the minimum limits are sufficient for its needs.

The standard limits provided by the Insurance Participation Fee are: Cover Headings Standard Limits Brief Summary of the Cover Exhibitor Expenses GBP 20,000 Loss of irrecoverable expenses sustained as a result of cancellation, abandonment, curtailment, postponement or removal to alternative premises; inability to open or keep open the Customer's stand/space due to damage to Exhibitor Property at the Venue, in transit to the Venue or damage to the Venue itself; late or non-arrival of Exhibits or of the Customer's staff/representatives; failure to vacate the Venue within the contracted time; reasonable additional costs and expenses incurred in avoiding or diminishing a loss; for reasons beyond the Customer's control.





LADDERS

Ladders can be used when it is not possible to use a working platform, or the activity is assessed to be low risk. Ladders must be used in accordance with manufacturer's instructions at all times. Additionally, the following guidelines must be followed:

- · Ladders must have 'industrial' rating.
- Ladders for work over 4m are not permitted.
- Leaning ladders must be placed at the correct angle.
- · Ladders should only be used on level ground and must be secure e.g. suitably tied or, as a last resort, footed
- The top treads or steps must not be used as a platform for work.
- Users should face the ladder at all times whilst climbing or dismounting.
- Stepladders should not be used sideways-on where sideways loads are applied.
- Only one person should climb or work from a ladder or a stepladder.
- Users should not overreach.
- Steps and ladders should be checked for suitability and defects each time they are used.
- Should be correctly footed when in use at all times.
- Should be set on level ground.
- If a change in ladder location is required operatives are to dismount to move and not 'walk' the ladder whilst mounted.

METHOD STATEMENTS

A method statement is a critical document used during safety inductions, providing clear and specific instructions on how to safely perform a work-related task or operate a piece of equipment.

When preparing your method statement, you must:

- Identify and outline all potential hazards associated with the task or process.
- Provide detailed guidance on how to complete the task safely, including the steps, procedures, and safety measures required.

A well-prepared method statement ensures that all tasks are carried out in compliance with health and safety standards, minimizing risks to personnel and property.

Space Only exhibitors are required to submit the below documentation.

Please submit all forms with stand designs to Essential Events for assessment. Deadline Date: Monday 28th March 2025.

BBEU25 - Exhibitor Space Only Form

BBEU25 - Risk Assessment

BBEU25 - Method Statement

NAKED OR OPEN FLAMES

The use of open fire or naked lights in the halls is prohibited. **Naked (open) flames, candles and barbeques are not permitted.** The use of open fire or naked lights on the open-air site is only allowed after the application and permission by Rotterdam Ahoy's Technical Management. The legally regulation of fire protection and the restrictions of the Fire Department Rotterdam must be observed. The burning of packing material, waste etc. in the halls or on the open-air site is strictly prohibited.

NOISE LEVELS

Maintain safe noise levels below 60dbA during build up and breakdown period. Where noise levels exceed 60dbA, you will be asked to reduce noise levels or if the organizers receive complaints from surrounding exhibitors. **The organisers will make the final decision.**





PPE

All exhibitors and contractors must always wear appropriate Personal Protective Equipment (PPE) during build up and breakdown periods. The venue and the organisers will not allow the work to begin without adequate PPE.

For details of the required PPE onsite refer to Rotterdam Ahoy Safety Instructions.

The minimum requirements include, but are not limited to, those listed below; however, the requirements vary according to the task:

- Correct Shoes: During the build and breakdown periods, the use of heels, sandals or open shoes is not permitted. Safety shoes must be worn during build and breakdown periods.
- High visibility vests are highly recommended during the build and breakdown periods in the outside loading bay areas.
- Persons working in areas close to works at heights must wear suitable hard hats.
- Appropriate height ladders must be used. Please ensure your contractor brings the correct working at height equipment.
- For more detail on required equipment please see the Working at Height section. See page 22.

REPORTING OCCUPATIONAL INJURIES AND DISEASES

Workers must notify organisers office and their employers of an accident immediately. A report must be carried out onsite by the organisers Health and Safety officer.

RISK ASSESSMENTS

Hyve Group has carried out suitable and sufficient assessment of the risks associated with this event, details of which can be obtained from the organiser's office. General risks associated with any exhibition are as follows:

- Trip hazards
- Multiple contractors working in a single workplace
- Fall from working at heights and working on a live edge
- Objects falling from height or loads falling from vehicles
- Impact injury from moving vehicles
- Structural collapse of seating or an exhibition stand
- Outbreak of legionnaires disease from a water feature
- Food poisoning incident from temporary catering outlet
- Fire
- Major incident and civil emergency
- · Excessive working hours.

This is an overview and by no means a comprehensive account of the risks involved at this event. It is the absolute duty of all parties to ensure that under the EU Framework Directive (89/391/EEC) and other legislation suitable that sufficient risk assessments are conducted on all significant risks. Legislation also requires that risks should be mitigated with a view to achieving maximum reduction in the level of risk within the bounds of what is reasonably practicable. In general terms, emphasis should always be placed on eliminating or reducing risk at source. It must be remembered that personal protective equipment is usually a control of last resort.

A risk assessment is an important step in protecting your workers and your business, as well as complying with the law. It helps you focus on the risks that really matter in your workplace – the ones with the potential to cause harm.

You are required to protect people as far as is reasonably practicable. It is simply a careful examination of what could cause harm to people, so that you can weigh-up whether you have taken enough precautions or should do more to prevent harm. Workers and others have a right to be protected from harm caused by a failure to take reasonable control measures.

Space Only exhibitors are required to submit the below documentation.

Please submit all forms with stand designs to Essential Events for assessment. Deadline Date: Monday 28th March 2025.

BBEU25 - Exhibitor Space Only Form

BBEU25 - Risk Assessment

BBEU25 - Method Statement





STROBE LIGHTING/PYROTECHNICS

No strobe light effects are permitted to be used during the event.

Smoke, smoking and pyrotechnics are not allowed in Rotterdam Ahoy. Lasers can be used always within the stand perimeter, never outside them or on hall walls or ceilings. All special effects must be treated as special risks and are subject to strict controls in accordance with a risk assessment and the appropriate legal and venue requirements. Further information can be obtained on these from the organiser.

VEHICLES ON STANDS

All display vehicles must be reported to the organisers at least 28 days prior to the event. Vehicles must be positioned within the stand area and set back by a minimum of 2 meters from the stand perimeter.

Vehicles displayed on stands must:

- Be static and have their engine switched off during the open hours of the event.
- Contain only a minimum amount of fuel.
- Have a lockable fuel cap.
- Have a drip tray placed under the engine.
- Be included in the stand's risk assessment.
- Keys left with the Health and Safety manager/team

Subject to a risk assessment, battery disconnection may be required for vehicles over ten years old.

Agreement on delivery and removal times/dates must be discussed with and approved by the Organisers. Exhibitors may be asked to leave a spare set of keys with the Organisers in case of an emergency.

Vehicles with internal-combustion engines may only be exhibited in the halls and other enclosed event areas after obtaining permission from the Organisers. The contents of the vehicle's tanks shall be reduced to the minimum level required to drive the vehicle into and out of the area and, wherever possible, the tank caps shall be locked.

Depending on the event in question and the location of the exhibit, other safety measures may be required, such as rendering fuel tanks ineffective, disconnecting batteries and/or the posting of security guards.

In the case of electrically propelled vehicles, the propulsion batteries shall be disconnected from the drive using the safety cut-off switch (main switch).

OUTDOOR VEHICLES

All outdoor vehicle displays require prior approval from the venue. Exhibitors must provide details such as the vehicle's weight and dimensions to the operations team, who will coordinate with the venue to secure approval and determine the display's position.

WELDING AND SIMILAR HOT WORK PERMITS

Welding work on the exhibitor's own materials is permissible only by consultation and agreement with Rotterdam Ahoy's Technical Management.





WORKING AT HEIGHT

Contractors/Exhibitors working at height must work in accordance with the EU Working at Heights Directive (2001/45). As such, all working at heights is subject to a risk assessment.

Where no specific height restrictions apply, the maximum allowable stand height is **6 meters**. For any stands exceeding **4 meters** in height, structural calculations must be submitted for approval.

- All rigging from the ceiling is to be carried out by the official rigging contractors Gielissen or venue appointed riggers.
- All working platforms are to have a guard rail, mid rail and toe board. Tools are to be kept on lanyards so far as
 is reasonably practicable.
- Static and mobile access working platforms must be fit for purpose (see working platforms).
- Separate risk assessments are required for working on a live edge (before rails are in place). In such cases fall arrest equipment must always be used.
- Operatives working at height other than on a static working platform designed for that purpose (e.g. scaffold) must be clipped on.
- Operatives working at height must have suitable head protection ground access to areas in the vicinity must be controlled to prevent persons accidentally walking directly under high works.
- Ground workers in the vicinity must not work directly under high works and wear suitable head protection e.g. hard hats.

WORKING PLATFORMS

- All Mobile Elevated Work Platforms (MEWPS) must be properly maintained.
- All working platforms are to have a guard rail, mid rail and toe board. Mobile access towers must be correctly
 constructed.
- Mobile access towers must be fit for purpose. Outriggers are to be used correctly with the correct height to width ratio (3.5 x shortest base width indoors and 3 x shortest base width outdoors).
- Mobile access towers may not be moved whilst in use and wheels must be locked off.
- Ladders must be footed or tied off. The use of domestic ladders and steps is strictly forbidden.

SPACE ONLY STANDS (Custom Built Stands)

Space Only exhibitors are required to submit the below documentation.

Please submit all forms with stand designs to Essential Events for assessment. Deadline Date: Monday 28th March 2025.

BBEU25 - Exhibitor Space Only Form

BBEU25 - Risk Assessment

BBEU25 - Method Statement

Gielissen is our recommended stand contractor. To obtain a custom stand design, please send request to Account Manager Dylan van Beek on the below details.

Email: Dylan.van.Beek@gielissen.nl
Telephone: +31 40 235 36 37
Mobile: +31 6 22 23 15 67

Where **Space Only** has been reserved, the organisers provide only designated floor space, your external design team can then build your stand.

Space Only excludes:

- Shell scheme stand
- Signage
- Power cable
- DB board for electrics
- Lighting
- Furniture

Any requirements for custom/Space Only stands will need to be provided by your design team and/or yourself as the exhibitor. Its advised exhibitors must ensure their appointed stand builder quotes for a DB Board and electrical power





plug, lighting plus the supply of any furniture and/or additional requirements as needed. Exhibitors will be required to submit plan drawings showing elevation, plan views and measurements so these can be approved by the organiser and the venue.

The exhibiting space provided will be a marked area on the show floor when you arrive. It is the exhibitor/contractor's responsibility to check the correct space before starting to build.

It is the responsibility of Exhibitors who have taken "**Space Only**" sites to supply, erect and decorate freestanding single clad partitioning to the periphery of their sites where they adjoin an adjacent stand. Any walls built over 2.5m must be decorated to an acceptable white colour standard on the reverse.

Important: Walling off any open stand side is restricted to 1/3 of each open side unless constructed in a see-through material or set back in 0.5m from the perimeter of your stand. All Stand designs need to conform to this and must be approved with Essential Events in advance.

The definitive set up of your stand must be in strict conformity with the rules and regulations of the exhibition and will be acknowledged upon receipt of your rendering/plans submission. Stands must match submitted renderings when erected on event site.

Plan Presentation and Submission for Approval It is compulsory that you submit your stand renderings/plans for review before Monday 28th March 2025.

- Plan view, showing clearly all dimensions, walling and major exhibits
- Elevation views, showing clearly all dimensions, graphics etc.
- Structural calculations/drawings proving structural stability, weight loadings etc.
- Details of materials and fire protection

Any modifications to the stand design must be submitted for approval. Stand installations not complying with the most recent plan received by the organiser will not be authorised. The design of the stand must be such that it can be safely erected and dismantled within the time available.

Drawings should be in a recognised scale not less than 1:50. All plan calculations and documentation must be in English and should clearly state the Exhibiting Company's name, the stand number and the name and contact mobile number of the responsible contractor.

BACK WALLS TO STANDS / NEIGHBOURING STANDS

In the event of the exhibitor's stand being higher than 2.5m in height, the exhibitor must then cover the exceeding portion of its stand walls/panels that are visible, ensuring that it looks neat and painted in white/neutral colour. Exhibitors are not allowed to apply any type of visual elements such as logos, writings or flags on the exceeding area.

The minimum aisle space applicable to all exhibitions is **3 metres**. Should any item or structure be placed or protrude into the designated aisle space, the organisers reserve the right to request its removal or to remove the item itself without any liability for loss or damage.





COMPLEX STRUCTURES AND MULTI-STOREY STANDS

Any stands above 4m is considered a complex structure and structural calculations are required to be submitted. Stands are subject to strict venue building controls and completed stands will require a structural engineer's certificate to check loadings, foundations and the integrity of suspended items. For details please refer to Information in Working in Height and Space Only Stands section.

The stand must also comply with fire and other safety requirements with regards to construction materials, steps, handrails and routes of escape in accordance with the venue's regulations. In general, you are not permitted to build your stand with anything which is flammable or non-flame resistant unless it has been treated. The maximum travel distance normally allowable to the aisles is 10m.

All Space Only Stands needs to abide by the following rules:

- No double multi-storey framework is constructed from wood, only steel used as standard
- Double decker stands where more than 50 people can occupy upper level have a second staircase to it
- Ramps have a gradient that is not too steep for use by pedestrians and wheelchairs
- Handrails anywhere are non-climbable (vertical not horizontal)
- Barriers are provided to protect exposed edges of staircases, landings, balconies and other level changes
- Decorative materials used for stand dressing are flame proofed or purchased already treated
- Artificial plants are not to be used for stand dressing apart from silk material provided they are treated
- Drapes or curtains are inherently flame proofed. Test curtains need to be available for inspection
- All floor coverings are secured and maintained so they do not cause a hazard.
- Any uninterrupted large areas of clear glazing (i.e. glass) are indicated with warning stripes/dots, etc
- · Only water-based paint is used onsite

CONTAINERS/HEAVY EXHIBITS

Any containers or heavy exhibits should to be delivered on Thursday 8th May before build-up commences on Friday.

CONTRACTOR ACCESS

After onsite arrival, all contracted labour/stand builders will be checked and given a coloured wristband. This will be checked at the security check point to allow them to gain entrance after providing stand details. Rotterdam Ahoy staff and security will stop anyone without a wristband trying to gain access.

FLOORCOVERINGS AND CARPET

To order go to Gielissen Exhibitor Webshop early bird deadline is Wednesday 12th March 2025.

Space only stands can order carpet or floorcoverings through the official show stand builder Gielissen. Shell scheme stands have carpet included as part of their package. Carpet will be installed before the first build up day. If you have a raised floor or want to arrange another time, you can contact Gielissen to arrange this. Carpet colour selection on the Gielissen webshop platform.

Carpet may only be stuck down using double-sided adhesive textile strips, which the exhibitor must remove without a trace once the event is over. Carpet must also be removed or will be charged to the exhibitors.

Visit the Gielissen Exhibitor Webshop to order services The Early Bird Deadline is **Wednesday 12th March 2025**, please refer to Important Deadlines section on page 6 for further dates.





GANGWAYS

No part of any stand or exhibit, including fascia, signs, lighting, corner posts, etc, shall project into or over the gangway or obscure any fire or exit signs. The organisers reserve the right to remove any such items. Exhibitors and Contractors are not to leave items in the aisles. All waste other than small items must be removed by the contractors. Designated emergency aisles **must be kept clear at all times**. Lifting contractors are not to set downloads in designated emergency aisles.

The Organiser does not provide partition walls and each stand must have freestanding partition walls between their own and adjoining stands. These must be to a minimum height of 2.5m, a maximum height of 6m. Adjoining walls on the side connected to a neighbouring stand must be finished in a hard-plain white surface, **no fabric**.

Where partition walls are constructed over 2.5m in height, it is the responsibility of the exhibitor constructing the wall to dress the rear of the partition wall down to a height of 2.5m in solid hard white walling. Logos and branding are not permitted on the rear face of partition walls when these walls overlook neighbouring stands. Such walls must be finished in a hard-plain white surface, **no fabric.**

PAINT SPRAYING REGULATIONS

No spray painting is allowed inside the building.

PILLARS OBSTRUCTIONS ON YOUR STAND

Please check with the organiser if you have a pillar/obstruction or access to a door required on your stand to obtain the measurements. We advise you to add a 20cm margin to the measures of the pillar to avoid disappointment onsite.

Pillars may be encased on all 4 sides to a height of 3m maximum. Structure around pillar can be supported by it, but must be separated or, at the very least, insulated with soft material (felt, hardboard, sponge, etc) placed over the points of contact.

RAISED FLOOR PLATFORMS

We strongly recommend ordering a raised platform if your stand has water services to hide unsightly pipe work. All platform corners must have rounded corners or plastic guards to help ensure exhibitors safety.

If your power connections are within an open space or pulled from a neighbouring stand, a raised platform with the use of a platform is **highly recommended** for any stands with water and /or electrical wiring. This will ensure no water or electrical connections will be visible in floorcoverings/carpet.

Exhibitors who use such platforms should bear in mind that:

- The maximum height allowed, measured from floor level to the top of the platform, is 10cm.
- The platform sides must be closed and neatly finished.
- Platforms should be placed within the stand perimeter.
- Platform corners must have rounded corners or plastic guards.
- All platform corners must have safety tape.

Exhibitors whose stands have raised floors are requested to ensure that their stand is accessible to the disabled, for instance, by employing sloping stand edges or by adding ramps (of sufficient width and without sharp-angled sides).

To order services visit the Gielissen Exhibitor Webshop, early bird deadline is Wednesday 12th March 2025.

STAND DEMOLITION

No display material, fixtures or fittings may be removed from the exhibition before the official closing time. The organisers request that the integrity of your stand is maintained until all visitors have left the building. Please do not put visitors in danger by moving items out into the gangway at any time. Security guards have been notified to stop any exhibitors leaving the building with stock before the official start of derig period.

STAND LOCATION, NUMBER AND SIZE

We advise to display your stand number clearly on your stand. For stand location, number and size please email Breakbulk Support for assistance. You can find a copy of the event floorplan on the Breakbulk Europe Website.





WALLING IN ON OPEN SIDES

No more than one third of each open side is allowed to be walled in. The walling must be see-through or set back into the standby 0.5m. If your stand is near the catering area or a lounge, no walling is allowed on the side facing this area.

WATER CONNECTIONS

Please note that water connections are not available on all stand spaces. Before finalizing your stand design, consult with the operations or sales representative to confirm whether a water duct is available at your stand location.

If water services are required but your stand does not have access to a water duct, the operations team can liaise with the neighbouring stand to facilitate access to their water duct, subject to agreement.

It is essential to incorporate raised flooring into your stand design to safely cover and conceal water pipes if water services are planned.

UPHOLSTERY

All fabric items must be treated with a flame retardant.

SHELL SCHEME STAND

All shell scheme stands will be built by the events official stand builder Gielissen and are made up of a unique modular aluminium system. Shell scheme stands are built to an overall height of 2.5 metre high, no materials can exceed the height limit of the shell scheme stand. Please check with Gielissen for internal measurements if you intend to build any type of construction or provide your own graphics inside a shell scheme.

Gielissen reserves the right to impose charges on any modifications applied to any parts of the shell scheme stand. No alterations may be made to the shell structure or any variation to the wall treatment. Any damage to shell schemes or accessories will be charged to exhibitors. Gielissen provides special double-sided tape to affix graphics and do not allow any other tape on the shell scheme structure.

Standard shell scheme stand includes:

- Carpet
- Company name and logo (on fascia board)
- Furnishings (see 'Stand Packages and Visuals' for details)

Standard shell scheme stand does NOT contain the following but can be ordered via Gielissen Exhibitor Webshop.

- Electricity for the lighting of a standard stand size you need at least 3KW (Electricity is not included and is highly recommended)
- Lighting (spot, plug socket, etc.)
- Cleaning of your stand
- Extra furniture
- Extra supplementary material (curtain, shelves, etc.)
- Additional Items and constructions
- Internet
- Floral

Please note, there is the possibility to purchase additional shell scheme panels at the exhibitor's expense, for example if you were planning a storeroom within your stand.

If you are buying additional walling, please note that walling-in on open sides is at the discretion of the organisers and may only be approved if the walling does not exceed one third of the total run of meterage of each open side. Therefore, two thirds of the run must be open or made from transparent material.

We strongly recommend that any outside panels are branded. We reserve the right to brand any exposed shell panels with Breakbulk branding.

For assistance, please contact Gielissen at breakbulk@gielissen.nl or call +31 40 235 3820.





CARPET

All Shell Scheme stands are carpeted with standard 1x1 dark grey carpet tiles. Please visit the Gielissen Exhibitor Webshop to order services, the Early Bird Deadline is **Wednesday 12**th **March 2025**.

Please note: If you choose to fix your own carpet, only tape, which does not mark the floor is permitted. All carpet tape must be removed during breakdown and a dilapidation charge will be levied for any stand not complying or marking the venue floor.

CORNER STANDS

All corner stands have 2 open sides. If you prefer to have one side closed you may only have up to 1/3 of any open side enclosed with solid walling, please advise the organisers in writing with acknowledgement of receipt and we will get back to with a final decision.

FASCIA PANEL

Your company name will be fitted to the fascia board, one per open side. You can specify your name requirement via Gielissen Exhibitor Webshop. Failure to submit this information may result in an inaccurate name displayed on your stand and there maybe charges or a delay on site to rectify this.

If our official stand contactor Gielissen does not receive your requirements for your name board (fascia text) before the deadline, the company name as mentioned on the organiser's exhibitor list will be used. Any costs involved will be charged directly to the exhibitor.

If you intend to construct a stand interior within your Shell Scheme stand or are preparing your own graphics, please liaise with Gielissen regarding the exact internal measurements to avoid discrepancies onsite.

Please note there is a maximum of 25 characters on each board including spaces. To order services please go to the Gielissen Exhibitor Webshop, the Early Bird Deadline is **Wednesday 12**th **March 2025**.

GRAPHICS

Gielissen offers an opportunity to upgrade your shell scheme panels to the printed panel using your artwork, this eliminates the need to produce banners to dress the stand. We recommend uploading your artwork directly via WeTransfer to breakbulk@gielissen.nl. Please ensure to include your company name and stand number when sending.

Graphics will be charged according to the deadline dates from when they are submitted to Gielissen under the condition the graphic file is sent before the next deadline otherwise orders will be charged according to price after the deadline. For early bird graphic order rates, the graphic file must be sent before regular deadline. For the regular graphic order rates, the graphic file must be sent before shop closing date.

All graphic orders and graphic files should be received before the webshop closes on **Friday 2nd May 2025** deadline. Any request for orders after this date cannot be guaranteed and a surcharge may be applicable. **Please note that if Gielissen receive artwork files in wrong measurements or poor quality, Gielissen cannot guarantee printing.**

Please click the below links for graphic artwork specifications.

Gielissen Artwork specifications - Counters Gielissen Artwork specifications - Shell scheme (panels and fabric)

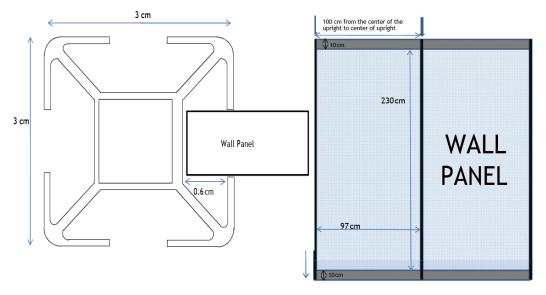




PANEL DIMENSIONS

Please note: If ordering graphics through an outside contractor, please get in touch with Gielissen to confirm panel sizes and accurate dimensions.

Incorrect graphic dimensions can cause issues on site and effect the appearance of a stand.







STAND PACKAGES AND VISUALS

This visual is only a representation of your stand, your allocated space may vary in size and orientation. Please check your contract for exact stand size.

Shell Scheme Stand up to and included 9 - 17 sqm contains:

- Aluminium fascia board, 30cm high with white panels,
 25 cm high and logo on each open side of fascia 20 x 30 cm
- Grey carpet tiles
- A stand number and company name in Universe 67 bold font on each open side
- 1 table and 2 chairs
- 1 waste basket





- Aluminium fascia board, 30 cm high with white panels,
 25 cm high and logo on each side of fascia 20 x 30 cm
 - Grey carpet tiles
- A stand number and company name in Universe 67 bold font on each open side
 - 2 tables and 4 chairs
 - 2 waste baskets

Shell Scheme Stands 27 - 35 sqm contains:

- Aluminium fascia board, 30cm high with white panels
- 25 cm high and logo on each side of fascia 20 x 30 cm
- Grey carpet tiles
- A stand number and company name in Universe 67 bold font on each open side
- 3 tables and 6 chairs
- 3 waste baskets





Shell Scheme Stands 36+ sqm contains:

- Aluminium fascia board, 30 cm high with white panels, 25 cm high and logo on each open side of fascia 20 x 30 cm
 - Grey carpet tiles
- A stand number and company name in Universe 67 bold font on each open side
 - 4 tables and 8 chairs
 - 4 waste baskets

For any of the above services, please refer to the Gielissen online ordering system, Gielissen Exhibitor Webshop. For advice on suitable fixing methods, please contact Gielissen directly at breakbulk@gielissen.nl. Anything that damages the panels is not permitted such as staples, drawing pins, nails etc. and damages will be charged to the exhibitor.

